Year 12 Specialist

Andrew Lorimer

1 Complex numbers

$$\mathbb{C} = \{a + bi : a, b \in \mathbb{R}\}$$

Cartesian form: a + bi

Polar form: $r \operatorname{cis} \theta$

Operations

	Cartesian	Polar	
$z_1 \pm z_2$	$(a \pm c)(b \pm d)i$	convert to $a + bi$	
$+k \times z$	ka + kbi	$kr \operatorname{cis} \theta$	
$-k \times z$	$\kappa a \pm \kappa o i$	$kr \operatorname{cis}(\theta \pm \pi)$	
$z_1 \cdot z_2$	ac-bd+(ad+bc)i	$r_1 r_2 \operatorname{cis}(\theta_1 + \theta_2)$	
$z_1 \div z_2$	$(z_1\overline{z_2}) \div z_2 ^2$	$\left(\frac{r_1}{r_2}\right) \operatorname{cis}(\theta_1 - \theta_2)$	

Scalar multiplication in polar form

For $k \in \mathbb{R}^+$:

$$k\left(r \operatorname{cis} \theta\right) = kr \operatorname{cis} \theta$$

For $k \in \mathbb{R}^-$:

$$k(r \operatorname{cis} \theta) = kr \operatorname{cis} \left(\begin{cases} \theta - \pi & |0 < \operatorname{Arg}(z) \le \pi \\ \theta + \pi & |-\pi < \operatorname{Arg}(z) \le 0 \end{cases} \right)$$

Conjugate

$$\overline{z} = a \mp bi$$
$$= r \operatorname{cis}(-\theta)$$

Properties

$$\overline{z_1 \pm z_2} = \overline{z_1} \pm \overline{z_2}$$
$$\overline{z_1 \cdot z_2} = \overline{z_1} \cdot \overline{z_2}$$
$$\overline{kz} = k\overline{z} \forall k \in \mathbb{R}$$
$$z\overline{z} = (a + bi)(a - bi)$$
$$= a^2 + b^2$$
$$= |z|^2$$

${\bf Modulus}$

$$|z| = |\vec{Oz}| = \sqrt{a^2 + b^2}$$

Properties

$$\begin{aligned} |z_1 z_2| &= |z_1| |z_2| \\ & \left| \frac{z_1}{z_2} \right| = \frac{|z_1|}{|z_2|} \\ |z_1 + z_2| &\leq |z_1| + |z_2| \end{aligned}$$

Multiplicative inverse

$$z^{-1} = \frac{a - bi}{a^2 + b^2}$$
$$= \frac{\overline{z}}{|z|^2}a$$
$$= r \operatorname{cis}(-\theta)$$

Dividing over $\ensuremath{\mathbb{C}}$

$$\frac{z_1}{z_2} = z_1 z_2^{-1}$$

= $\frac{z_1 \overline{z_2}}{|z_2|^2}$
= $\frac{(a+bi)(c-di)}{c^2+d^2}$

then rationalise denominator

Polar form

conjg(a+bi)

$$r \operatorname{cis} \theta = r \left(\cos \theta + i \sin \theta \right)$$

- $r = |z| = \sqrt{\operatorname{Re}(z)^2 + \operatorname{Im}(z)^2}$
- $\theta = \arg(z)$
- $\operatorname{Arg}(z) \in (-\pi, \pi)$ (principal argument)

arg(a+bi)

- Multiple representations: $r \operatorname{cis} \theta = r \operatorname{cis}(\theta + 2n\pi)$ with $n \in \mathbb{Z}$ revolutions

On CAS

 $\texttt{compToTrig(a+bi)} \iff \texttt{cExpand}\{\texttt{r} \cdot \texttt{cisX}\}$

de Moivres' theorem

$$(r \operatorname{cis} \theta)^n = r^n \operatorname{cis}(n\theta)$$
 where $n \in \mathbb{Z}$

Complex polynomials

Include \pm	for all	solutions,	${\rm incl.}$	imaginary	
			-		

Sum of squares	$z^{2} + a^{2} = z^{2} - (ai)^{2}$ = $(z + ai)(z - ai)$		
Sum of cubes	$a^3 \pm b^3 = (a \pm b)(a^2 \mp ab + b^2)$		
Division	P(z) = D(z)Q(z) + R(z)		
Remainder	Let $\alpha \in \mathbb{C}$. Remainder of		
theorem	$P(z) \div (z - \alpha)$ is $P(\alpha)$		
Factor theorem	$z - \alpha$ is a factor of $P(z) \iff$		
	$P(\alpha) = 0$ for $\alpha \in \mathbb{C}$		
Conjugate root	$P(z) = 0$ at $z = a \pm bi$ (\Longrightarrow		
theorem	both z_1 and $\overline{z_1}$ are solutions)		
Factor theorem			

If $\beta z + \alpha$ is a factor of P(z), then $P(-\frac{\alpha}{\beta}) = 0.$

nth roots

*n*th roots of $z = r \operatorname{cis} \theta$ are:

$$z = r^{\frac{1}{n}} \operatorname{cis}\left(\frac{\theta + 2k\pi}{n}\right)$$

- Same modulus for all solutions
- Arguments separated by $\frac{2\pi}{n}$: there are *n* roots
- If one square root is a + bi, the other is -a bi
- Give one implicit *n*th root z_1 , function is $z = z_1^n$
- Solutions of $z^n = a$ where $a \in \mathbb{C}$ lie on the circle $x^2 + y^2 = \left(|a|^{\frac{1}{n}}\right)^2$ (intervals of $\frac{2\pi}{n}$)

For $0 = az^2 + bz + c$, use quadratic formula:

$$z = \frac{-b \pm \sqrt{b^2 - 4ac}}{2a}$$

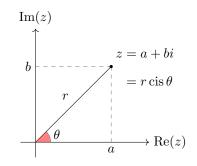
Fundamental theorem of algebra

A polynomial of degree n can be factorised into n linear factors in \mathbb{C} :

$$\implies P(z) = a_n(z - \alpha_1)(z - \alpha_2)(z - \alpha_3) \dots (z - \alpha_n)$$

where $\alpha_1, \alpha_2, \alpha_3, \dots, \alpha_n \in \mathbb{C}$

Argand planes



- Multiplication by $i \implies$ CCW rotation of $\frac{\pi}{2}$
- Addition: $z_1 + z_2 \equiv \overline{Oz_1} + \overline{Oz_2}$

Sketching complex graphs

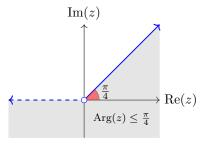
Linear

- $\operatorname{Re}(z) = c$ or $\operatorname{Im}(z) = c$ (perpendicular bisector)
- $\operatorname{Im}(z) = m \operatorname{Re}(z)$
- $|z + a| = |z + b| \implies 2(a b)x = b^2 a^2$ Geometric: equidistant from a, b

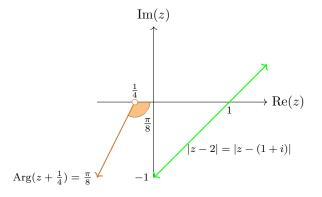
Circles

- $|z z_1|^2 = c^2 |z_2 + 2|^2$
- $|z (a + bi)| = c \implies (x a)^2 + (y b)^2 = c^2$

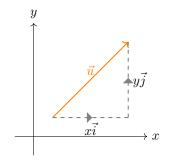
Loci $\operatorname{Arg}(z) < \theta$



Rays $\operatorname{Arg}(z-b) = \theta$



2 Vectors



Column notation

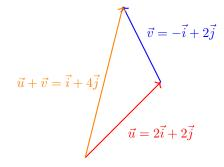
$$\begin{bmatrix} x \\ y \end{bmatrix} \iff x\mathbf{i} + y\mathbf{j}$$
$$\begin{bmatrix} x_2 - x_1 \\ y_2 - y_1 \end{bmatrix} \quad \text{between } A(x_1, y_1), \ B(x_2, y_2)$$

Scalar multiplication

$$k \cdot (x \boldsymbol{i} + y \boldsymbol{j}) = k x \boldsymbol{i} + k y \boldsymbol{j}$$

For $k \in \mathbb{R}^-$, direction is reversed

Vector addition



$$(x\boldsymbol{i}+y\boldsymbol{j})\pm(a\boldsymbol{i}+b\boldsymbol{j})=(x\pm a)\boldsymbol{i}+(y\pm b)\boldsymbol{j}$$

- Draw each vector head to tail then join lines
- Addition is commutative (parallelogram)

•
$$\boldsymbol{u} - \boldsymbol{v} = \boldsymbol{u} + (-\boldsymbol{v}) \implies \overrightarrow{AB} = \boldsymbol{b} - \boldsymbol{a}$$

Magnitude

$$|(x\boldsymbol{i}+y\boldsymbol{j})|=\sqrt{x^2+y^2}$$

Parallel vectors

$$oldsymbol{u} || oldsymbol{v} \iff oldsymbol{u} = koldsymbol{v} ext{ where } k \in \mathbb{R} \setminus \{0\}$$

For parallel vectors \boldsymbol{a} and \boldsymbol{b} :

$$m{a} \cdot m{b} = egin{cases} |m{a}||m{b}| & ext{if same direction} \ -|m{a}||m{b}| & ext{if opposite directions} \end{cases}$$

Perpendicular vectors

$$\boldsymbol{a} \perp \boldsymbol{b} \iff \boldsymbol{a} \cdot \boldsymbol{b} = 0$$
 (since $\cos 90 = 0$)

Unit vector
$$|\hat{a}| = 1$$

$$\hat{oldsymbol{a}} = rac{1}{|oldsymbol{a}|}oldsymbol{a}$$
 $= oldsymbol{a} \cdot |oldsymbol{a}|$

Scalar product
$$a \cdot b$$



$$\boldsymbol{a} \cdot \boldsymbol{b} = a_1 b_1 + a_2 b_2$$
$$= |\boldsymbol{a}| |\boldsymbol{b}| \cos \theta$$
$$(0 \le \theta \le \pi) \text{ - from cosine rule}$$

On CAS: dotP([a b c], [d e f])

Properties

1.
$$k(\boldsymbol{a} \cdot \boldsymbol{b}) = (k\boldsymbol{a}) \cdot \boldsymbol{b} = \boldsymbol{a} \cdot (k\boldsymbol{b})$$

2. $\boldsymbol{a} \cdot \boldsymbol{0} = 0$
3. $\boldsymbol{a} \cdot (\boldsymbol{b} + \boldsymbol{c}) = \boldsymbol{a} \cdot \boldsymbol{b} + \boldsymbol{a} \cdot \boldsymbol{c}$
4. $\boldsymbol{i} \cdot \boldsymbol{i} = \boldsymbol{j} \cdot \boldsymbol{j} = \boldsymbol{k} \cdot \boldsymbol{k} = 1$
5. $\boldsymbol{a} \cdot \boldsymbol{b} = 0 \implies \boldsymbol{a} \perp \boldsymbol{b}$
6. $\boldsymbol{a} \cdot \boldsymbol{a} = |\boldsymbol{a}|^2 = a^2$

Angle between vectors

 $\cos \theta = \frac{\boldsymbol{a} \cdot \boldsymbol{b}}{|\boldsymbol{a}||\boldsymbol{b}|} = \frac{a_1 b_1 + a_2 b_2}{|\boldsymbol{a}||\boldsymbol{b}|}$ On CAS: angle([a b c], [a b c]) (Action \rightarrow Vector \rightarrow Angle)

Angle between vector and axis

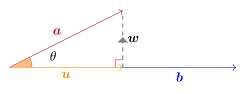
For $a = a_1 i + a_2 j + a_3 k$ which makes angles α, β, γ with ≥ 3 points lie on the same line positive side of x, y, z axes:

$$\cos \alpha = \frac{a_1}{|\mathbf{a}|}, \quad \cos \beta = \frac{a_2}{|\mathbf{a}|}, \quad \cos \gamma = \frac{a_3}{|\mathbf{a}|}$$

On CAS: angle([a b c], [1 0 0])

for angle between $a\mathbf{i} + b\mathbf{j} + c\mathbf{k}$ and x-axis

Projections & resolutes



$\parallel b$ (vector projection/resolute)

$$egin{aligned} m{u} &= rac{m{a} \cdot m{b}}{|m{b}|^2}m{b} \ &= \left(rac{m{a} \cdot m{b}}{|m{b}|}
ight) \left(rac{m{b}}{|m{b}|}
ight) \ &= (m{a} \cdot m{\hat{b}})m{\hat{b}} \end{aligned}$$

$\perp b$ (perpendicular projection)

$$w = a - u$$

|u| (scalar projection/resolute)

$$s = |\boldsymbol{u}|$$
$$= \boldsymbol{a} \cdot \hat{\boldsymbol{b}}$$
$$= \frac{\boldsymbol{a} \cdot \boldsymbol{b}}{|\boldsymbol{b}|}$$
$$= |\boldsymbol{a}| \cos \theta$$

Rectangular (\parallel, \perp) components

$$oldsymbol{a} = rac{oldsymbol{a} \cdot oldsymbol{b}}{oldsymbol{b} \cdot oldsymbol{b}} oldsymbol{b} + \left(oldsymbol{a} - rac{oldsymbol{a} \cdot oldsymbol{b}}{oldsymbol{b} \cdot oldsymbol{b}} oldsymbol{b}
ight)$$

Vector proofs

Concurrent: intersection of ≥ 3 lines

Collinear points

e.g. Prove that

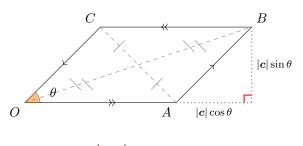
$$\overrightarrow{AC} = m\overrightarrow{AB} \iff c = (1-m)a + mb$$

 $\implies c = \overrightarrow{OA} + \overrightarrow{AC}$
 $= \overrightarrow{OA} + m\overrightarrow{AB}$
 $= a + m(b - a)$
 $= a + mb - ma$
 $= (1 - m)a + mb$

Also,
$$\implies \overrightarrow{OC} = \lambda \overrightarrow{OA} + \mu \overrightarrow{OB}$$

where $\lambda + \mu = 1$
If C lies along \overrightarrow{AB} , $\implies 0 < \mu < 1$

Parallelograms



- Diagonals \overrightarrow{OB} , \overrightarrow{AC} bisect each other
- If diagonals are equal length, it is a rectangle

•
$$|\overrightarrow{OB}|^2 + |\overrightarrow{CA}|^2 = |\overrightarrow{OA}|^2 + |\overrightarrow{AB}|^2 + |\overrightarrow{CB}|^2 + |\overrightarrow{OC}|^2$$

• Area = $\boldsymbol{c} \cdot \boldsymbol{a}$

Useful vector properties

- $\boldsymbol{a} \parallel \boldsymbol{b} \implies \boldsymbol{b} = k\boldsymbol{a}$ for some $k \in \mathbb{R} \setminus \{0\}$
- If a and b are parallel with at least one point in common, then they lie on the same straight line
- $\boldsymbol{a} \perp \boldsymbol{b} \iff \boldsymbol{a} \cdot \boldsymbol{b} = 0$
- $a \cdot a = |a|^2$

Linear dependence

 $\boldsymbol{a}, \boldsymbol{b}, \boldsymbol{c}$ are linearly dependent if they are \nexists and:

$$0 = k\boldsymbol{a} + l\boldsymbol{b} + m\boldsymbol{c}$$

$$\therefore \boldsymbol{c} = m\boldsymbol{a} + n\boldsymbol{b} \quad \text{(simultaneous)}$$

a, *b*, and *c* are linearly independent if no vector in the set is expressible as a linear combination of other vectors in set, or if they are parallel.

Three-dimensional vectors

Right-hand rule for axes: z is up or out of page.

Parametric vectors

x

Parametric equation of line through point (x_0, y_0, z_0) and parallel to $a\mathbf{i} + b\mathbf{j} + c\mathbf{k}$ is:

(1, 1, 1)

y

$$\begin{cases} x = x_o + a \cdot t \\ y = y_0 + b \cdot t \\ z = z_0 + c \cdot t \end{cases}$$

3 Circular functions

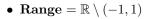
 $\sin(bx) \text{ or } \cos(bx): \text{ period} = \frac{2\pi}{b}$ $\tan(nx): \text{ period} = \frac{\pi}{n}$ asymptotes at $x = \frac{(2k+1)\pi}{2n} \mid k \in \mathbb{Z}$

Reciprocal functions

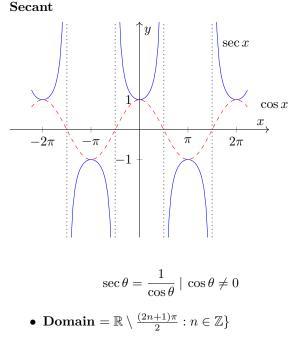
Cosecant

$$\operatorname{cosec} \theta = \frac{1}{\sin \theta} \mid \sin \theta \neq 0$$

• **Domain** = $\mathbb{R} \setminus n\pi : n \in \mathbb{Z}$

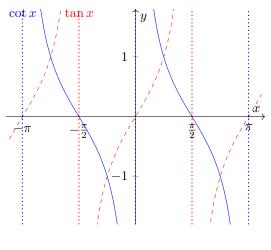


- Turning points at $\theta = \frac{(2n+1)\pi}{2} \mid n \in \mathbb{Z}$
- Asymptotes at $\theta = n\pi \mid n \in \mathbb{Z}$



- Range = $\mathbb{R} \setminus (-1, 1)$
- Turning points at $\theta = n\pi \mid n \in \mathbb{Z}$
- Asymptotes at $\theta = \frac{(2n+1)\pi}{2} \mid n \in \mathbb{Z}$

Cotangent



$$\cot \theta = \frac{\cos \theta}{\sin \theta} \mid \sin \theta \neq 0$$

- **Domain** = $\mathbb{R} \setminus \{n\pi : n \in \mathbb{Z}\}$
- Range = \mathbb{R}
- Asymptotes at $\theta = n\pi \mid n \in \mathbb{Z}$

Symmetry properties

$$\sec(\pi \pm x) = -\sec x$$
$$\sec(-x) = \sec x$$
$$\cose(-x) = \pm \csc x$$
$$\csc(\pi \pm x) = \pm \csc x$$
$$\cot(\pi \pm x) = \pm \cot x$$
$$\cot(\pi \pm x) = \pm \cot x$$
$$\cot(-x) = -\cot x$$

Complementary properties

$$\sec\left(\frac{\pi}{2} - x\right) = \operatorname{cosec} x$$
$$\operatorname{cosec}\left(\frac{\pi}{2} - x\right) = \sec x$$
$$\operatorname{cot}\left(\frac{\pi}{2} - x\right) = \tan x$$
$$\tan\left(\frac{\pi}{2} - x\right) = \cot x$$

Pythagorean identities

 $1 + \cot^2 x = \csc^2 x$, where $\sin x \neq 0$ $1 + \tan^2 x = \sec^2 x$, where $\cos x \neq 0$

Compound angle formulas

$$\cos(x\pm y) = \cos x + \cos y \mp \sin x \sin y$$

 $\sin(x \pm y) = \sin x \cos y \pm \cos x \sin y$

$$\tan(x \pm y) = \frac{\tan x \pm \tan y}{1 \mp \tan x \tan y}$$

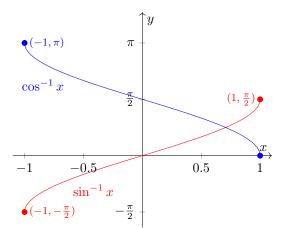
Double angle formulas

$$\cos 2x = \cos^2 x - \sin^2 x$$
$$= 1 - 2\sin^2 x$$
$$= 2\cos^2 x - 1$$

 $\sin 2x = 2\sin x \cos x$

 $\tan 2x = \frac{2\tan x}{1 - \tan^2 x}$

Inverse circular functions



Inverse functions: $f(f^{-1}(x)) = x$ (restrict domain)

$$\sin^{-1}: [-1,1] \to \mathbb{R}, \quad \sin^{-1}x = y$$

where $\sin y = x, y \in \left[\frac{-\pi}{2}, \frac{\pi}{2}\right]$

$$\cos^{-1}: [-1,1] \to \mathbb{R}, \quad \cos^{-1}x = y$$

 $\tan^{-1} : \mathbb{R} \to \mathbb{R}, \quad \tan^{-1} x = y$

where
$$\cos y = x, y \in [0, \pi]$$

where
$$\tan y = x, y \in \left(-\frac{\pi}{2}, \frac{\pi}{2}\right)$$

 $y = \frac{\pi}{2}$
 $\tan^{-1} x$
 $y = -\frac{\pi}{2}$
Mensuration
Major Segment
Minor Sector

Minor Segment

Sectors:
$$A = \pi r^2 \frac{\theta}{2\pi}$$

= $\frac{r^2 \theta}{2\pi}$

Segments:
$$A = \frac{r^2}{2} (\theta = \sin \theta)$$

Chords:
$$\operatorname{crd} \theta = \sqrt{(1 - \cos \theta)^2 + \sin^2 \theta}$$

= $\sqrt{2 - 2 \cos \theta}$
= $2 \sin \left(\frac{\theta}{2}\right)$

4 Differential calculus

$$f'(x) = \lim_{\delta x \to 0} \frac{\delta y}{\delta x} = \frac{dy}{dx}$$

Limits

$$\lim_{x \to a} f(x)$$

 L^-, L^+ limit from below/above lim_{$x \to a$} f(x) limit of a point

For solving $x \to \infty$, put all x terms in denominators e.g.

$$\lim_{x \to \infty} \frac{2x+3}{x-2} = \frac{2+\frac{3}{x}}{1-\frac{2}{x}} = \frac{2}{1} = 2$$

Limit theorems

- 1. For constant function f(x) = k, $\lim_{x \to a} f(x) = k$
- 2. $\lim_{x \to a} (f(x) \pm g(x)) = F \pm G$
- 3. $\lim_{x \to a} (f(x) \times g(x)) = F \times G$
- 4. $\therefore \lim_{x \to a} c \times f(x) = cF$ where c = constant
- 5. $\lim_{x \to a} \frac{f(x)}{q(x)} = \frac{F}{G}, G \neq 0$
- 6. f(x) is continuous $\iff L^- = L^+ = f(x) \forall x$

Gradients

Secant (chord) - line joining two points on curveTangent - line that intersects curve at one point

Points of Inflection

Stationary point - i.e. f'(x) = 0Point of inflection - max |gradient| (i.e. f'' = 0)

Strictly increasing/decreasing

For x_2 and x_1 where $x_2 > x_1$: **strictly increasing** where $f(x_2) > f(x_1)$ or f'(x) > 0 **strictly decreasing** where $f(x_2) < f(x_1)$ or f'(x) < 0

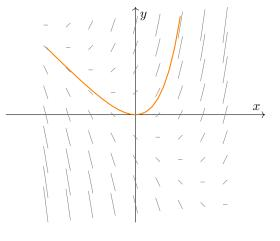
Endpoints are included, even where $\frac{dy}{dx} = 0$

Second derivative

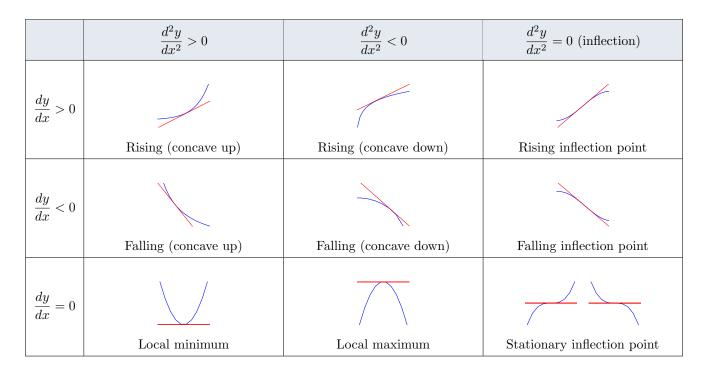
$$f(x) \longrightarrow f'(x) \longrightarrow f''(x)$$
$$\implies y \longrightarrow \frac{dy}{dx} \longrightarrow \frac{d^2y}{dx^2}$$

Order of polynomial nth derivative decrements each time the derivative is taken

Slope fields



- f'(a) = 0, f''(a) > 0
 local min at (a, f(a)) (concave up)
- f'(a) = 0, f''(a) < 0
 local max at (a, f(a)) (concave down)
- f''(a) = 0
 point of inflection at (a, f(a))
- f''(a) = 0, f'(a) = 0
 stationary point of inflection at (a, f(a))



Implicit Differentiation

Used for differentiating circles etc.

If p and q are expressions in x and y such that p = q, for all x and y, then:

$$\frac{dp}{dx} = \frac{dq}{dx}$$
 and $\frac{dp}{dy} = \frac{dq}{dy}$

On CAS

Action \rightarrow Calculation impDiff(y^2+ax=5, x, y)

Parametric equations

$$\frac{dy}{dt} = \frac{dy}{dx} \cdot \frac{dx}{dt}$$
$$\therefore \frac{dy}{dx} = \frac{\left(\frac{dy}{dt}\right)}{\left(\frac{dx}{dt}\right)} \text{ provided } \frac{dx}{dt} \neq 0$$
$$\frac{d^2y}{dx^2} = \frac{\left(\frac{dy'}{dt}\right)}{\left(\frac{dx}{dt}\right)} \text{ where } y' = \frac{dy}{dx}$$

Integration

$$\int f(x) \cdot dx = F(x) + c \quad \text{where } F'(x) = f(x)$$

Properties

$$\int_{a}^{b} f(x) dx = \int_{a}^{c} f(x) dx + \int_{c}^{b} f(x) dx$$
$$\int_{a}^{a} f(x) dx = 0$$
$$\int_{a}^{b} k \cdot f(x) dx = k \int_{a}^{b} f(x) dx$$
$$\int_{a}^{b} f(x) \pm g(x) dx = \int_{a}^{b} f(x) dx \pm \int_{a}^{b} g(x) dx$$
$$\int_{a}^{b} f(x) dx = -\int_{b}^{a} f(x) dx$$

Integration by substitution

$$\int f(u)\frac{du}{dx} \cdot dx = \int f(u) \cdot du$$

Function of the dependent variable

If $\frac{dy}{dx} = g(y)$, then $\frac{dx}{dy} = 1 \div \frac{dy}{dx} = \frac{1}{g(y)}$. Integrate both sides to solve equation. Only add c on one side. Express e^c as A.

Reciprocal derivatives

$$\frac{1}{\frac{dy}{dx}} = \frac{dx}{dy}$$

Differentiating x = f(y)

Find
$$\frac{dx}{dy}$$
, then $\frac{dy}{dx} = \frac{1}{\left(\frac{dx}{dy}\right)}$

 $f(u) \text{ must be } 1{:}1 \implies \text{ one } x \text{ for each } y$

e.g. for
$$y = \int (2x+1)\sqrt{x+4} \cdot dx$$

let $u = x+4$
 $\implies \frac{du}{dx} = 1$
 $\implies x = u - 4$
then $y = \int (2(u-4)+1)u^{\frac{1}{2}} \cdot du$
(solve as normal integral)

Definite integrals by substitution

For $\int_a^b f(x) \frac{du}{dx} \cdot dx$, evaluate new a and b for $f(u) \cdot du$.

Trigonometric integration

$$\sin^m x \cos^n x \cdot dx$$

m is odd: m = 2k + 1 where $k \in \mathbb{Z}$ $\implies \sin^{2k+1} x = (\sin^2 z)^k \sin x = (1 - \cos^2 x)^k \sin x$ Substitute $u = \cos x$

n is odd: n = 2k + 1 where $k \in \mathbb{Z}$ $\implies \cos^{2k+1} x = (\cos^2 x)^k \cos x = (1 - \sin^2 x)^k \cos x$ Substitute $u = \sin x$

m and n are even: use identities...

- $\sin^2 x = \frac{1}{2}(1 \cos 2x)$
- $\cos^2 x = \frac{1}{2}(1 + \cos 2x)$
- $\sin 2x = 2\sin x \cos x$

Separation of variables

If $\frac{dy}{dx} = f(x)g(y)$, then:

$$\int f(x) \, dx = \int \frac{1}{g(y)} \, dy$$

Partial fractions

To factorise $f(x) = \frac{\delta}{\alpha \cdot \beta}$:

$$\frac{\delta}{\alpha \cdot \beta \cdot \gamma} = \frac{A}{\alpha} + \frac{B}{\beta} + \frac{C}{\gamma} \tag{1}$$

Multiply by $(\alpha \cdot \beta \cdot \gamma)$:

$$\delta = \beta \gamma A + \alpha \gamma B + \alpha \beta C \tag{2}$$

Substitute $x = \{\alpha, \beta, \gamma\}$ into (2) to find denominators

Repeated linear factors

$$\frac{p(x)}{(x-a)^n} = \frac{A_1}{(x-a)} + \frac{A_2}{(x-a)^2} + \dots + \frac{A_n}{(x-a)^n}$$

Irreducible quadratic factors

e.g.
$$\frac{3x-4}{(2x-3)(x^2+5)} = \frac{A}{2x-3} + \frac{Bx+C}{x^2+5}$$

On CAS

Action \rightarrow Transformation: expand(..., x) To reverse, use combine(...)

Integrating
$$rac{dy}{dx} = g(y)$$

if $rac{dy}{dx} = g(y)$, then $x = \int rac{1}{g(y)} dy$

Graphing integrals on CAS

On CAS In main: Interactive \rightarrow Calculation $\rightarrow \int$ For restrictions, Define $f(x)=\ldots$ then $f(x)|x>\ldots$

Solids of revolution

Approximate as sum of infinitesimally-thick cylinders

Rotation about *x*-axis

$$V = \pi \int_{x=a}^{x=b} f(x)^2 \, dx$$

Rotation about y-axis

$$V = \pi \int_{y=a}^{y=b} x^2 \, dy$$
$$= \pi \int_{y=a}^{y=b} (f(y))^2 \, dy$$

Regions not bound by y = 0

$$V = \pi \int_{a}^{b} f(x)^{2} - g(x)^{2} dx$$

where $f(x) > g(x)$

 $L = \int_{a}^{b} \sqrt{1 + \left(\frac{dy}{dx}\right)^{2}} \, dx$

 $L = \int_{a}^{b} \sqrt{\left(\frac{dx}{dt}\right)^{2} + \left(\frac{dy}{dt}\right)^{2}} dt$

Length of a curve

For length of f(x) from $x = a \rightarrow x = b$:

Parametric

On CAS

- a) Evaluate formula
- b) Interactive \rightarrow Calculation \rightarrow Line \rightarrow arcLen

Applications of antidifferentiation

- x-intercepts of y = f(x) identify x-coordinates of stationary points on y = F(x)
- nature of stationary points is determined by sign of y = f(x) on either side of its x-intercepts
- if f(x) is a polynomial of degree n, then F(x) has degree n + 1

To find stationary points of a function, substitute x value of given point into derivative. Solve for $\frac{dy}{dx} = 0$. Integrate to find original function.

Rates

Gradient at a point on parametric curve

$$\frac{dy}{dx} = \frac{dy}{dt} \div \frac{dx}{dt} \mid \frac{dx}{dt} \neq 0 \text{ (chain rule)}$$

$$\frac{d^2}{dx^2} = \frac{d(y')}{dx} = \frac{dy'}{dt} \div \frac{dx}{dt} \mid y' = \frac{dy}{dx}$$

Rational functions

$$f(x) = \frac{P(x)}{Q(x)}$$
 where P, Q are polynomial functions

Fundamental theorem of calculus

If f is continuous on [a, b], then

$$\int_{a}^{b} f(x) \, dx = F(b) - F(a)$$
 where $F = \int f \, dx$

Differential equations

Order - highest power inside derivative

Degree - highest power of highest derivative e.g. $\left(\frac{dy^2}{d^2}x\right)^3$ order 2, degree 3

To verify solutions, find $\frac{dy}{dx}$ from y and substitute into original

Mixing problems

$$\left(\frac{dm}{dt}\right)_{\Sigma} = \left(\frac{dm}{dt}\right)_{\rm in} - \left(\frac{dm}{dt}_{\rm out}\right)$$

Euler's method

$$\frac{f(x+h) - f(x)}{h} \approx f'(x) \quad \text{for small } h$$

$$\implies f(x+h) \approx f(x) + hf'(x)$$

If
$$\frac{dy}{dx} = g(x)$$
 with $x_0 = a$ and $y_0 = b$, then:

$$x_{n+1} = x_n + h$$

$$y_{n+1} = y_n + hg(x_n)$$

Derivatives			Antiderivativ	ves	
f(x)	f'(x)		f(x)	$\int f(x) \cdot dx$	
$\sin x$	$\cos x$		k (constant)	kx + c	
$\sin ax$	$a\cos ax$		x^n	$\frac{1}{n+1}x^{n+1}$	
$\cos x$	$-\sin x$		ax^{-n}	$a \cdot \log_e x + c$	
$\cos ax$	$-a\sin ax$		$\frac{1}{ax+b}$	$\frac{1}{a}\log_e(ax+b) + c$	
an f(x)	$f^2(x) \sec^2 f(x)$		$(ax+b)^n$	$\frac{1}{a(n+1)}(ax+b)^{n-1}$	$c + c \mid n \neq 1$
e^x	e^x			$\frac{1}{a}\log_e ax+b +c$	
e^{ax}	ae^{ax}		e^{kx}	$\frac{1}{k}e^{kx} + c$	
ax^{nx}	$an \cdot e^{nx}$		e^k	$e^k x + c$	
$\log_e x$	$\frac{1}{x}$		$\sin kx$	$\frac{-1}{k}\cos(kx) + c$	
$\log_e ax$	$\frac{1}{x}$			$\frac{1}{k}\sin(kx) + c$	
$\log_e f(x)$			$\sec^2 kx$	$\frac{1}{k}\tan(kx) + c$	
$\sin(f(x))$	$f'(x) \cdot \cos(f(x))$		$\frac{1}{\sqrt{a^2 - x^2}}$	$\sin^{-1}\frac{x}{a} + c \mid a > 0$	
$\sin^{-1}x$	$\frac{1}{\sqrt{1-x^2}}$			$\cos^{-1}\frac{x}{a} + c \mid a > 0$	
$\cos^{-1}x$	$\frac{-1}{\sqrt{1-x^2}}$		$\frac{a}{a^2-x^2}$	$\tan^{-1}\frac{x}{a} + c$	
$\tan^{-1} x$	$\frac{1}{1+x^2}$		$\frac{f'(x)}{f(x)}$	$\log_e f(x) + c$	
$rac{d}{dy}f(y)$		(reciprocal)	$\int f(u) \cdot \frac{du}{dx} \cdot dx$	$\int f(u) \cdot du$	(substitution)
uv	$u\frac{dv}{dx} + v\frac{du}{dx}$	(product rule)	$f(x) \cdot g(x)$	$\int [f'(x) \cdot g(x)] dx + \int$	$\int [g'(x)f(x)]dx$
$\frac{u}{v}$	$\frac{v\frac{du}{dx} - u\frac{dv}{dx}}{v^2}$	(quotient rule)	Note $\sin^{-1}\left(\frac{x}{a}\right)$ +	$-\cos^{-1}\left(\frac{x}{a}\right)$ is constant	$nt \ \forall \ x \in (-a, a)$
f(g(x))	$f'(g(x))\cdot g'(x)$				

Index identities

$$b^{m+n} = b^m \cdot b^n$$
$$(b^m)^n = b^{m \cdot n}$$
$$(b \cdot c)^n = b^n \cdot c^n$$
$$a^m \div a^n = a^{m-n}$$

Logarithmic identities

$$\log_b(xy) = \log_b x + \log_b y$$
$$\log_b\left(\frac{x}{y}\right) = \log_b(x) - \log_b(y)$$
$$\log_b x^n = n \log_b x$$
$$\log_b y^{x^n} = x^n \log_b y$$

5 Kinematics & Mechanics

Constant acceleration

- **Position** relative to origin
- **Displacement** relative to starting point

Velocity-time graphs

Displacement: *signed* area

Distance travelled: total area

acceleration =
$$\frac{d^2x}{dt^2} = \frac{dv}{dt} = v\frac{dv}{dx} = \frac{d}{dx}\left(\frac{1}{2}v^2\right)$$

$$\begin{array}{c|c} & & & & \\ \hline v = u + at & x \\ v^2 = u^2 + 2as & t \\ s = \frac{1}{2}(v + u)t & a \\ s = ut + \frac{1}{2}at^2 & v \\ s = vt - \frac{1}{2}at^2 & u \end{array}$$

$$v_{\rm avg} = \frac{\Delta \text{position}}{\Delta t}$$

speed = |velocity|
=
$$\sqrt{v_x^2 + v_y^2 + v_z^2}$$

Distance travelled between $t = a \rightarrow t = b$:

ŝ

$$= \int_{a}^{b} \sqrt{\left(\frac{dx}{dt}\right)^{2} + \left(\frac{dy}{dt}\right)^{2}} dt \qquad (2D)$$
$$= \int_{t=a}^{t=b} \frac{dx}{dt} dt \qquad (linear)$$

Shortest distance between $r(t_0)$ and $r(t_1)$:

$$= |\boldsymbol{r}(t_1) - \boldsymbol{r}(t_2)|$$

Vector functions

$$\boldsymbol{r}(t) = x\boldsymbol{i} + y\boldsymbol{j} + z\boldsymbol{k}$$

- If $\mathbf{r}(t) \equiv$ position with time, then the graph of endpoints of $\mathbf{r}(t) \equiv$ Cartesian path
- Domain of $\boldsymbol{r}(t)$ is the range of $\boldsymbol{x}(t)$
- Range of r(t) is the range of y(t)

Vector calculus

Derivative

Let $\mathbf{r}(t) = x(t)\mathbf{i} + y(t)(\mathbf{j})$. If both x(t) and y(t) are differentiable, then:

$$\boldsymbol{r}(t) = \boldsymbol{x}(t)\boldsymbol{i} + \boldsymbol{y}(t)\boldsymbol{j}$$

6 Dynamics

Resolution of forces

 $\ensuremath{\textbf{Resultant}}$ force is sum of force vectors

In angle-magnitude form

Cosine rule:
$$c^2 = a^2 + b^2 - 2ab\cos\theta$$

Sine rule: $\frac{a}{\sin A} = \frac{b}{\sin B} = \frac{c}{\sin C}$

In i - j form

Vector of a N at θ to x axis is equal to $a \cos \theta i + a \sin \theta j$. Convert all force vectors then add.

To find angle of an ai + bj vector, use $\theta = \tan^{-1} \frac{b}{a}$

Resolving in a given direction

The resolved part of a force P at angle θ is has magnitude $P\cos\theta$

To convert force $||\vec{OA}|$ to angle-magnitude form, find component $\perp \vec{OA}$ then:

$$|\mathbf{r}| = \sqrt{\left(||\vec{OA}\rangle^2 + \left(\perp \vec{OA}\right)^2\right)}$$
$$\theta = \tan^{-1} \frac{\perp \vec{OA}}{||\vec{OA}|}$$

Newton's laws

1. Velocity is constant without ΣF

2. $\frac{d}{dt}\rho \propto \Sigma F \implies \mathbf{F} = m\mathbf{a}$

3. Equal and opposite forces

Weight

A mass of m kg has force of mg acting on it

Momentum ρ

 $\rho = mv$ (units kg m/s or Ns)

Reaction force R

- With no vertical velocity, R = mg
- With vertical acceleration, $|{\cal R}|=m|a|-mg$
- With force F at angle θ , then $R = mg F \sin \theta$

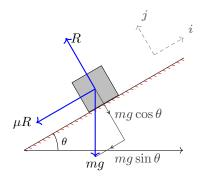
Friction

 $F_R = \mu R$ (friction coefficient)

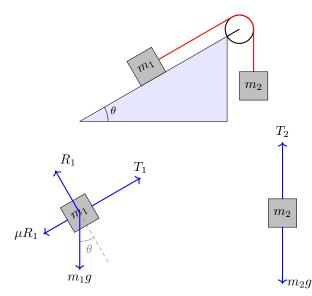
Inclined planes

$$F = |F| \cos \theta i + |F| \sin \theta j$$

- Normal force R is at right angles to plane
- Let direction up the plane be i and perpendicular to plane j



Connected particles



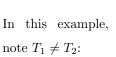
• Suspended pulley: $T_1 = T_2$ $|a| = g \frac{m_1 - m_2}{m_1 + m_2}$ where m_1 accelerates down

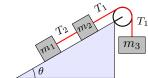
$$\left\{\begin{array}{c}m_1g - T = m_1a\\T - m_2g = m_2a\end{array}\right\} \implies m_1g - m_2g = m_1a + m_2a$$

• String pulling mass on inclined pane: Resolve parallel to plane

$$T - mg\sin\theta = ma$$

- Linear connection: find acceleration of system first
- Pulley on right angle: $a = \frac{m_2 g}{m_1 + m_2}$ where m_2 is suspended (frictionless on both surfaces)
- Pulley on edge of incline: find downwards force W₂ and components of mass on plane





Equilibrium

$$\frac{A}{\sin a} = \frac{B}{\sin b} = \frac{C}{\sin c} \qquad \text{(Lami's theorem)}$$
$$c^2 = a^2 + b^2 - 2ab\cos\theta \qquad \text{(cosine rule)}$$

Three methods:

- 1. Lami's theorem (sine rule)
- 2. Triangle of forces (cosine rule)
- 3. Resolution of forces ($\Sigma F = 0$ simultaneous)

On CAS

To verify: Geometry tab, then select points with normal cursor. Click right arrow at end of toolbar and input point, then lock known constants.

Variable forces (DEs)

$$a = \frac{d^2x}{dt^2} = \frac{dv}{dt} = v\frac{dv}{dx} = \frac{d}{dx}\left(\frac{1}{2}v^2\right)$$

13

Andrew Lorimer

7 Statistics

Continuous random variables

A continuous random variable X has a pdf f such that:

1.
$$f(x) \ge 0 \forall x$$

2. $\int_{-\infty}^{\infty} f(x) \, dx = 1$

$$E(X) = \int_{\mathbf{X}} (x \cdot f(x)) \, dx$$
$$\operatorname{Var}(X) = E\left[(X - \mu)^2 \right]$$

$$\Pr(X \le c) = \int_{-\infty}^{c} f(x) \, dx$$

Two random variables X, Y

If X and Y are independent:

$$E(aX + bY) = a E(X) + b E(Y)$$
$$Var(aX \pm bY \pm c) = a^{2} Var(X) + b^{2} Var(Y)$$

Linear functions $X \rightarrow aX + b$

$$\Pr(Y \le y) = \Pr(aX + b \le y)$$
$$= \Pr\left(X \le \frac{y - b}{a}\right)$$
$$= \int_{-\infty}^{\frac{y - b}{a}} f(x) \, dx$$

Mean: E(aX + b) = a E(X) + bVariance: $Var(aX + b) = a^2 Var(X)$

$$E(X^{2}) = \operatorname{Var}(X) - [E(X)]^{2}$$
$$E(X^{n}) = \Sigma x^{n} \cdot p(x) \qquad \text{(non-linear)}$$
$$\neq [E(X)]^{n}$$

$$E(aX \pm b) = aE(X) \pm b$$
 (linear)

$$E(b) = b \qquad (\forall b \in \mathbb{R})$$

E(X + Y) = E(X) + E(Y) (two variables)

Sample mean

Approximation of the **population mean** determined experimentally.

$$\overline{x} = \frac{\Sigma x}{n}$$

where

n is the size of the sample (number of sample points) x is the value of a sample point

- 1. Spreadsheet
- 2. In cell A1:

mean(randNorm(sd, mean, sample size))

- 3. Edit \rightarrow Fill \rightarrow Fill Range
- 4. Input range as A1:An where *n* is the number of samples
- 5. Graph \rightarrow Histogram

Sample size of n

$$\overline{X} = \sum_{i=1}^{n} \frac{x_i}{n} = \frac{\sum x}{n}$$

Sample mean is distributed with mean μ and sd $\frac{\sigma}{\sqrt{n}}$ (approaches these values for increasing sample size n). For a new distribution with mean of n trials, E(X') = E(X), $sd(X') = \frac{sd(X)}{\sqrt{n}}$

Expectation theorems

For some non-linear function g, the expected value E(g(X)) is not equal to g(E(X)).

Andrew Lorimer

On CAS

Spreadsheet→Catalog→randNorm(sd, mean, n)where n is the number of samples. Show histogramwith Histogram key in top left.To calculate parameters of a dataset:Calc → One-variable

Normal distributions

$$Z = \frac{X - \mu}{\sigma}$$

Normal distributions must have area (total prob.) of 1

 $\implies \int_{-\infty}^{\infty} f(x) \, dx = 1$

mean = mode = median

Always express z as +ve. Express confidence interval as ordered pair.

Central limit theorem

If X is randomly distributed with mean μ and sd σ , then with an adequate sample size n the distribution of the sample mean \overline{X} is approximately normal with mean $E(\overline{X})$ and $\operatorname{sd}(\overline{X}) = \frac{\sigma}{\sqrt{n}}$.

Confidence intervals

- Point estimate: single-valued estimate of the population mean from the value of the sample mean \overline{x}
- Interval estimate: confidence interval for population mean μ
- C% confidence interval $\implies C\%$ of samples will contain population mean μ

95% confidence interval

For 95% c.i. of population mean $\mu :$

$$x \in \left(\overline{x} \pm 1.96 \frac{\sigma}{\sqrt{n}}\right)$$

where:

- \overline{x} is the sample mean
- σ is the population sd
- n is the sample size from which \overline{x} was calculated

 $Menu \rightarrow Stats \rightarrow Calc \rightarrow Interval$

Set Type = One-Sample Z Int

and select Variable

Margin of error

For 95% confidence interval of μ :

$$M = 1.96 \times \frac{\sigma}{\sqrt{n}}$$
$$\implies n = \left(\frac{1.96\sigma}{M}\right)^2$$

Always round n up to a whole number of samples.

General case

For C% c.i. of population mean μ :

$$x \in \left(\overline{x} \pm k \frac{\sigma}{\sqrt{n}}\right)$$

where k is such that $Pr(-k < Z < k) = \frac{C}{100}$

Confidence interval for multiple trials

For a set of n confidence intervals (samples), there is 0.95^n chance that all n intervals contain the population mean μ .

8 Hypothesis testing

Note hypotheses are always expressed in terms of population parameters

Null hypothesis H_0

Sample drawn from population has same mean as control population, and any difference can be explained by sample variations.

Alternative hypothesis H₁

Amount of variation from control is significant, despite standard sample variations.

p-value

Probability of observing a value of the sample statistic as significant as the one observed, assuming null hypothesis is true.

For one-tail tests:

$$p\text{-value} = \Pr\left(\overline{X} \leq \mu(\mathbf{H}_1) \mid \mu = \mu(\mathbf{H}_0)\right)$$
$$= \Pr\left(Z \leq \frac{(\mu(\mathbf{H}_1) - \mu(\mathbf{H}_0)) \cdot \sqrt{n}}{\operatorname{sd}(X)}\right)$$

then use normCdf with std. norm.

p	Conclusion
> 0.05	insufficient evidence against \mathbf{H}_0
$< 0.05 \ (5\%)$	good evidence against \mathbf{H}_0
< 0.01 (1%)	strong evidence against \mathbf{H}_0
$< 0.001 \ (0.1\%)$	very strong evidence against \mathbf{H}_0

Finding n for a given p-value

Find c such that $\Pr(Z \leq c)$ such that $c = \alpha$ (use invNormCdf on CAS).

Significance level α

The condition for rejecting the null hypothesis.

If $p < \alpha$, null hypothesis is **rejected** If $p > \alpha$, null hypothesis is **accepted**

z-test

Hypothesis test for a mean of a sample drawn from a normally distributed population with a known standard deviation.

On CAS

$\mathrm{Menu} \to \mathrm{Statistics} \to \mathrm{Calc} \to \mathrm{Test}.$				
Select One-	Sample Z-Test and Variable, then in-			
put:				
μ cond:	same operator as \mathbf{H}_1			
μ_0 :	expected sample mean (null hypoth-			
	esis)			
σ :	standard deviation (null hypothesis)			
\overline{x} :	sample mean			
n:	sample size			

One-tail and two-tail tests

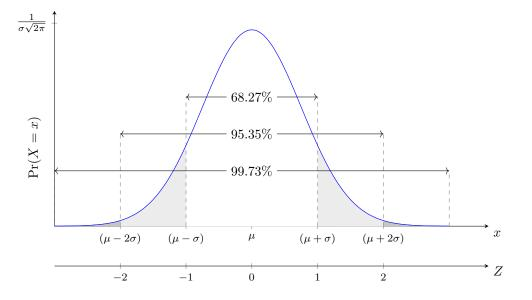
p-value (two-tail) = 2 × p-value (one-tail)

One tail

- μ has changed in one direction
- State " $\mathbf{H}_1 : \mu \leq$ known population mean"

Two tail

• Direction of $\Delta \mu$ is ambiguous



• State " $\mathbf{H}_1: \mu \neq$ known population mean"

$$p\text{-value} = \Pr(|\overline{X} - \mu| \ge |\overline{x}_0 - \mu|)$$
$$= \left(|Z| \ge \left|\frac{\overline{x}_0 - \mu}{\sigma \div \sqrt{n}}\right|\right)$$

where

 $\mu\,$ is the population mean under ${\bf H}_0$

 \overline{x}_0 is the observed sample mean

 $\sigma\,$ is the population s.d.

n is the sample size

Modulus notation for two tail

 $\Pr(|\overline{X} - \mu| \ge a) \implies$ "the probability that the distance between $\overline{\mu}$ and μ is $\ge a$ "

Inverse normal

On CAS

invNormCdf("L", $\alpha,~\frac{\sigma}{n^{\alpha}},~\mu)$

Errors

Type I error H_0 is rejected when it is **true**

Type II error \mathbf{H}_0 is **not** rejected when it is **false**

	Actual result		
z-test	\mathbf{H}_0 true	\mathbf{H}_0 false	
Reject \mathbf{H}_0	Type I error	Correct	
Do not reject \mathbf{H}_0	Correct	Type II error	