Year 12 Methods

Andrew Lorimer

1 Functions

- vertical line test
- \bullet each x value produces only one y value

One to one functions

- f(x) is one to one if $f(a) \neq f(b)$ if $a, b \in dom(f)$ and $a \neq b$
 - \implies unique y for each x (sin x is not 1:1, x^3 is)
- horizontal line test
- if not one to one, it is many to one

Odd and even functions

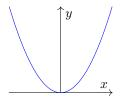
Even: f(x) = f(-x)

Odd: -f(x) = f(-x)

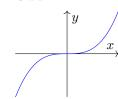
Even \implies symmetrical across y-axis $x^{\pm \frac{p}{q}}$ is odd if q is odd

For x^n , parity of $n \equiv \text{parity of function}$

Even:



Odd



Inverse functions

- Inverse of f(x) is denoted $f^{-1}(x)$
- \bullet f must be one to one
- If f(g(x)) = x, then g is the inverse of f
- Represents reflection across y = x
- $\implies f^{-1}(x) = f(x)$ intersections lie on y = x
- ran $f = \text{dom } f^{-1}$ dom $f = \text{ran } f^{-1}$
- "Inverse" ≠ "inverse function" (functions must pass vertical line test)

Finding f^{-1}

- 1. Let y = f(x)
- 2. Swap x and y ("take inverse"
- 3. Solve for y

Sqrt: state \pm solutions then restrict

- 4. State rule as $f^{-1}(x) = \dots$
- 5. For inverse function, state in function notation

Simultaneous equations (linear)

- Unique solution lines intersect at point
- Infinitely many solutions lines are equal
- No solution lines are parallel

Solving
$$\begin{cases} px + qy = a \\ rx + sy = b \end{cases}$$
 for $\{0, 1, \infty\}$ solutions

where all coefficients are known except for one, and a,b are known

- 1. Write as matrices: $\begin{bmatrix} p & q \\ r & s \end{bmatrix} \begin{bmatrix} x \\ y \end{bmatrix} = \begin{bmatrix} a \\ b \end{bmatrix}$
- 2. Find determinant of first matrix: $\Delta = ps qr$
- 3. Let $\Delta = 0$ for number of solutions $\neq 1$ or let $\Delta \neq 0$ for one unique solution.
- 4. Solve determinant equation to find variable For infinite/no solutions:
- 5. Substitute variable into both original equations
- 6. Rearrange equations so that LHS of each is the same
- 7. RHS(1) = RHS(2) \Longrightarrow (1) = (2) $\forall x \ (\infty \text{ solns})$ RHS(1) \neq RHS(2) \Longrightarrow (1) \neq (2) $\forall x \ (0 \text{ solns})$

On CAS: Matrix \rightarrow det

Solving $\begin{cases} a_1x + b_1y + c_1z = d_1 \\ a_2x + b_2y + c_2z = d_2 \\ a_3x + b_3y + c_3z = d_3 \end{cases}$

• Use elimination

- Generate two new equations with only two vari- Quadratics
- Rearrange & solve
- Substitute one variable into another equation to find another variable

Piecewise functions

e.g.
$$f(x) = \begin{cases} x^{1/3}, & x \le 0 \\ 2, & 0 < x < 2 \\ x, & x \ge 2 \end{cases}$$

Open circle: point included

Closed circle: point not included

Operations on functions

For $f \pm g$ and $f \times g$: $dom' = dom(f) \cap dom(g)$

Addition of linear piecewise graphs: add y-values at key points

Product functions:

- product will equal 0 if f = 0 or g = 0
- $f'(x) = 0 \lor g'(x) = 0 \Rightarrow (f \times g)'(x) = 0$

Composite functions

 $(f \circ g)(x)$ is defined iff $\operatorname{ran}(g) \subseteq \operatorname{dom}(f)$

2 **Polynomials**

Linear equations

Forms

- $\bullet \ y = mx + c$
- $\frac{x}{a} + \frac{y}{b} = 1$ where (x_1, y_1) lies on the graph
- $y y_1 = m(x x_1)$ where (a, 0) and (0, b) are xand y-intercepts

Line properties

Parallel lines: $m_1 = m_2$

Perpendicular lines: $m_1 \times m_2 = -1$

Distance: $|\vec{AB}| = \sqrt{(x_2 - x_1)^2 + (y_2 - y_1)^2}$

$$x^{2} + bx + c = (x + m)(x + n)$$

where mn = c, m + n = b

Difference of squares

$$a^2 - b^2 = (a - b)(a + b)$$

Perfect squares

$$a^2 \pm 2ab + b^2 = (a \pm b^2)$$

Completing the square

$$x^{2} + bx + c = (x + \frac{b}{2})^{2} + c - \frac{b^{2}}{4}$$
$$ax^{2} + bx + c = a(x - \frac{b}{2a})^{2} + c - \frac{b^{2}}{4a}$$

Quadratic formula

$$x = \frac{-b \pm \sqrt{b^2 - 4ac}}{2a}$$
(Discriminant $\Delta = b^2 - 4ac$)

Cubics

Difference of cubes

$$a^3 - b^3 = (a - b)(a^2 + ab + b^2)$$

Sum of cubes

$$a^3 + b^3 = (a+b)(a^2 - ab + b^2)$$

Perfect cubes

$$a^3 \pm 3a^2b + 3ab^2 \pm b^3 = (a \pm b)^3$$

$$y = a(bx - h)^3 + c$$

- \bullet m = 0 at stationary point of inflection (i.e. $(\frac{h}{h}, k)$)
- $y = (x-a)^2(x-b)$ max at x = a, min at x = b
- y = a(x-b)(x-c)(x-d) roots at b, c, d
- $y = a(x-b)^2(x-c)$ roots at b (instantaneous), c (intercept)

Quartic graphs

Forms of quartic equations

$$y = ax^{4}$$

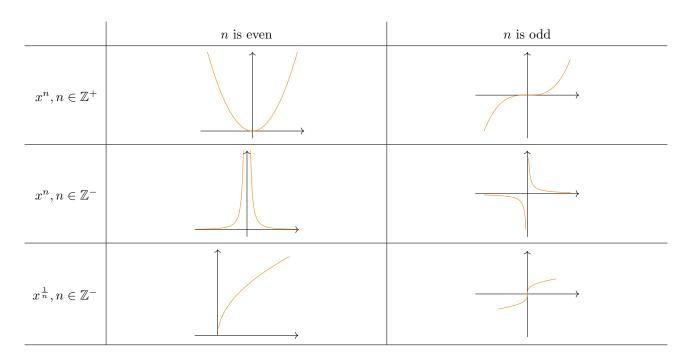
$$y = a(x - b)(x - c)(x - d)(x - e)$$

$$y = ax^{4} + cd^{2}(c \ge 0)$$

$$y = ax^{2}(x - b)(x - c)$$

$$y = a(x - b)^{2}(x - c)^{2}$$

$$y = a(x - b)(x - c)^{3}$$



3 Transformations

Order of operations: DRT

dilations — reflections — translations

Transforming x^n to $a(x-h)^n + K$

- dilation factor of |a| units parallel to y-axis or from x-axis
- if a < 0, graph is reflected over x-axis
- translation of k units parallel to y-axis or from x-axis
- translation of h units parallel to x-axis or from y-axis
- for $(ax)^n$, dilation factor is $\frac{1}{a}$ parallel to x-axis or from y-axis
- when 0 < |a| < 1, graph becomes closer to axis

Transforming f(x) to y = Af[n(x+c)] + b

Applies to exponential, log, trig, e^x , polynomials. Functions must be written in form y=Af[n(x+c)]+b

- dilation by factor |A| from x-axis (if A < 0, reflection across y-axis)
- dilation by factor $\frac{1}{n}$ from y-axis (if n < 0, reflection across x-axis)
- translation of c units from y-axis (x-shift)

• translation of b units from x-axis (y-shift)

Dilations

Two pairs of equivalent processes for y = f(x):

- 1. Dilating from x-axis: $(x, y) \rightarrow (x, by)$
 - Replacing y with $\frac{y}{b}$ to obtain y = bf(x)
- 2. Dilating from y-axis: $(x, y) \rightarrow (ax, y)$
 - Replacing x with $\frac{x}{a}$ to obtain $y = f(\frac{x}{a})$

For graph of $y=\frac{1}{x}$, horizontal & vertical dilations are equivalent (symmetrical). If $y=\frac{a}{x}$, graph is contracted rather than dilated.

Matrix transformations

Find new point (x', y'). Substitute these into original equation to find image with original variables (x, y).

Reflections

- Reflection in axis = reflection over axis = reflection across axis
- Translations do not change

Translations

For y = f(x), these processes are equivalent:

- applying the translation $(x,y) \to (x+h,y+k)$ Inverse functions to the graph of y = f(x)
- replacing x with x h and y with y k to obtain y - k = f(x - h)

Power functions

Mostly only on CAS.

We can write $x^{\frac{-1}{n}} = \frac{1}{x^{\frac{1}{n}}} = \frac{1}{n\sqrt{x}}$ n.

Domain is: $\begin{cases} \mathbb{R} \setminus \{0\} & \text{if } n \text{ is odd} \\ \mathbb{R}^+ & \text{if } n \text{ is even} \end{cases}$

If n is odd, it is an odd function

 $x^{\frac{p}{q}}$ where $p, q \in \mathbb{Z}^+$

$$x^{\frac{p}{q}} = \sqrt[q]{x^p}$$

- if p > q, the shape of x^p is dominant
- if p < q, the shape of $x^{\frac{1}{q}}$ is dominant
- points (0,0) and (1,1) will always lie on graph
- Domain is: $\begin{cases} \mathbb{R} & \text{if } q \text{ is odd} \\ \mathbb{R}^+ \cup \{0\} & \text{if } q \text{ is even} \end{cases}$

Exponentials & Logarithms 4

Logarithmic identities

$$\log_b(xy) = \log_b x + \log_b y$$
$$\log_b x^n = n \log_b x$$
$$\log_b y^{x^n} = x^n \log_b y$$
$$\log_a(\frac{m}{n}) = \log_a m - \log_a$$
$$\log_a(m^{-1}) = -\log_a m$$
$$\log_b c = \frac{\log_a c}{\log_a b}$$

Index identities

$$b^{m+n} = b^m \cdot b^n$$
$$(b^m)^n = b^{m \cdot n}$$
$$(b \cdot c)^n = b^n \cdot c^n$$
$$b^m \div a^n = b^{m-n}$$

For $f: \mathbb{R} \to \mathbb{R}$, $f(x) = a^x$, inverse is:

$$f^{-1}: \mathbb{R}^+ \to \mathbb{R}, f^{-1} = \log_a x$$

Euler's number e

$$e = \lim_{n \to \infty} \left(1 + \frac{1}{n} \right)^n$$

Modelling

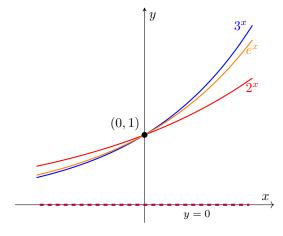
$$A = A_0 e^{kt}$$

- A_0 is initial value
- \bullet t is time taken
- k is a constant
- For continuous growth, k > 0
- For continuous decay, k < 0

Graphing exponential functions

$$f(x) = Aa^{k(x-b)} + c, \quad |a>1$$

- y-intercept at $(0, A \cdot a^{-kb} + c)$ as $x \to \infty$
- horizontal asymptote at y = c
- domain is \mathbb{R}
- range is (c, ∞)
- dilation of factor |A| from x-axis
- dilation of factor $\frac{1}{k}$ from y-axis



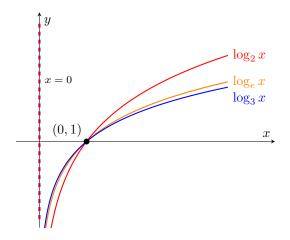
Graphing logarithmic functions

 $\log_e x$ is the inverse of e^x (reflection across y = x)

$$f(x) = A \log_a k(x - b) + c$$

where

- domain is (b, ∞)
- range is \mathbb{R}
- vertical asymptote at x = b
- y-intercept exists if b < 0
- dilation of factor |A| from x-axis
- dilation of factor $\frac{1}{k}$ from y-axis



Finding equations

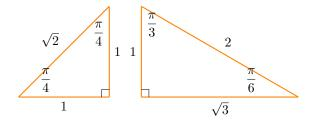
On CAS:
$$\begin{cases} f(3)=9 \\ g(3)=0 \end{cases}$$
 a,b

5 Circular functions

Radians and degrees

$$1 \text{ rad} = \frac{180 \deg}{\pi}$$

Exact values



Compound angle formulas

$$\cos(x \pm y) = \cos x + \cos y \mp \sin x \sin y$$
$$\sin(x \pm y) = \sin x \cos y \pm \cos x \sin y$$
$$\tan(x \pm y) = \frac{\tan x \pm \tan y}{1 \mp \tan x \tan y}$$

Double angle formulas

$$\cos 2x = \cos^2 x - \sin^2 x$$
$$= 1 - 2\sin^2 x$$
$$= 2\cos^2 x - 1$$
$$\sin 2x = 2\sin x \cos x$$
$$\tan 2x = \frac{2\tan x}{1 - \tan^2 x}$$

Symmetry

$$\sin(\theta + \frac{\pi}{2}) = \sin \theta$$
$$\sin(\theta + \pi) = -\sin \theta$$
$$\cos(\theta + \frac{\pi}{2}) = -\cos \theta$$
$$\cos(\theta + \pi) = -\cos(\theta + \frac{3\pi}{2})$$
$$= \cos(-\theta)$$

Complementary relationships

$$\sin \theta = \cos(\frac{\pi}{2} - \theta)$$

$$= -\cos(\theta + \frac{\pi}{2})$$

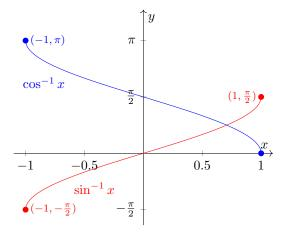
$$\cos \theta = \sin(\frac{\pi}{2} - \theta)$$

$$= \sin(\theta + \frac{\pi}{2})$$

Pythagorean identity

$$\cos^2\theta + \sin^2\theta = 1$$

Inverse circular functions



Inverse functions: $f(f^{-1}(x)) = x$ (restrict domain)

$$\sin^{-1}: [-1,1] \to \mathbb{R}, \quad \sin^{-1} x = y$$

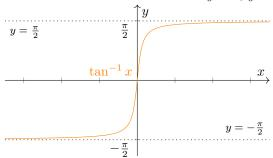
where
$$\sin y = x, \ y \in \left[\frac{-\pi}{2}, \frac{\pi}{2}\right]$$

$$\cos^{-1}: [-1,1] \to \mathbb{R}, \quad \cos^{-1} x = y$$

where
$$\cos y = x, \ y \in [0, \pi]$$

$$\tan^{-1}: \mathbb{R} \to \mathbb{R}, \quad \tan^{-1} x = y$$

where
$$\tan y = x, \ y \in \left(-\frac{\pi}{2}, \frac{\pi}{2}\right)$$



sin and cos graphs

$$f(x) = a\sin(bx - c) + d$$

where:

Period =
$$\frac{2\pi}{n}$$

$$dom = \mathbb{R}$$

$$ran = [-b + c, b + c];$$

$$\cos(x)$$
 starts at $(0,1)$, $\sin(x)$ starts at $(0,0)$

 $0 \text{ amplitidue} \implies \text{straight line}$

a < 0 or b < 0 inverts phase (swap sin and cos)

$$c = T = \frac{2\pi}{b} \implies$$
 no net phase shift

tan graphs

$$y = a \tan(nx)$$

Period =
$$\frac{\pi}{n}$$

Range is \mathbb{R}

Roots at
$$x = \frac{k\pi}{n}$$
 where $k \in \mathbb{Z}$

Asymptotes at
$$x = \frac{(2k+1)\pi}{2n}$$

Asymptotes should always have equations

Solving trig equations

- 1. Solve domain for $n\theta$
- 2. Find solutions for $n\theta$
- 3. Divide solutions by n

$$\sin 2\theta = \frac{\sqrt{3}}{2}, \quad \theta \in [0, 2\pi] \quad (\therefore 2\theta \in [0, 4\pi])$$
$$2\theta = \sin^{-1} \frac{\sqrt{3}}{2}$$

$$2\theta = \frac{\pi}{3}, \frac{2\pi}{3}, \frac{7\pi}{3}, \frac{8\pi}{3}$$

$$\therefore \theta = \frac{\pi}{6}, \frac{\pi}{3}, \frac{7\pi}{6}, \frac{4\pi}{3}$$

6 Calculus

Average rate of change

$$m \text{ of } x \in [a, b] = \frac{f(b) - f(a)}{b - a} = \frac{dy}{dx}$$

On CAS: Action \rightarrow Calculation \rightarrow diff

Average value

$$f_{\text{avg}} = \frac{1}{b-a} \int_{a}^{b} f(x) \, dx$$

Instantaneous rate of change

Secant - line passing through two points on a curve

Chord - line segment joining two points on a curve

Limit theorems

- 1. For constant function f(x) = k, $\lim_{x \to a} f(x) = k$
- 2. $\lim_{x \to a} (f(x) \pm g(x)) = F \pm G$
- 3. $\lim_{x\to a} (f(x) \times g(x)) = F \times G$
- 4. $\lim_{x\to a} \frac{f(x)}{g(x)} = \frac{F}{G}, G \neq 0$

A function is continuous if $L^- = L^+ = f(x)$ for all values of x.

First principles derivative

$$f'(x) = \lim_{h \to 0} \frac{f(x+h) - f(x)}{h}$$

Not differentiable at:

- discontinuous points
- sharp point/cusp
- vertical tangents (∞ gradient)

Tangents & gradients

Tangent line - defined by y = mx + c where $m = \frac{dy}{dx}$ Normal line - \bot tangent $(m_{tan} \cdot m_{norm} = -1)$ Secant = $\frac{f(x+h)-f(x)}{h}$

On CAS:

 $Action \rightarrow Calculation \rightarrow Line \rightarrow tanLine or normal$

Strictly increasing/decreasing

For x_2 and x_1 where $x_2 > x_1$:

- strictly increasing where $f(x_2) > f(x_1)$ or f'(x) > 0
- strictly decreasing where $f(x_2) < f(x_1)$ or f'(x) < 0
- \bullet Endpoints are included, even where gradient = 0

On CAS

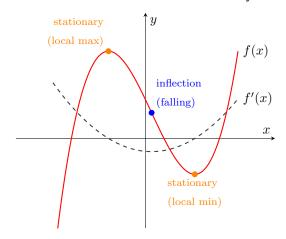
In main: type function. Interactive \rightarrow Calculation \rightarrow Line \rightarrow (Normal | Tan line)

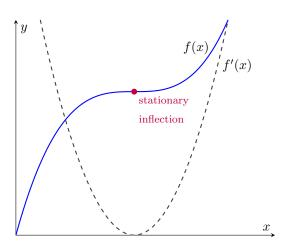
In graph: define function. Analysis \rightarrow Sketch \rightarrow (Normal | Tan line). Type x value to solve for a point. Return to show equation for line.

Stationary points

Stationary point: f'(x) = 0

Point of inflection: f'' = 0





Derivatives

$$f(x)$$
 $f'(x)$

 $\sin x \quad \cos x$

 $\sin ax \quad a\cos ax$

 $\cos x - \sin x$

 $\cos ax - a \sin ax$

 $\tan f(x) = f^2(x) \sec^2 f(x)$

 $e^x e^x$

 e^{ax} ae^{ax}

 ax^{nx} $an \cdot e^{nx}$

 $\log_e x$

 $\log_e ax$ $\frac{1}{-}$

 $\log_e ax - \frac{1}{x}$

 $\log_e f(x) = \frac{f'(x)}{f(x)}$

 $\sin(f(x)) \quad f'(x) \cdot \cos(f(x))$

 $\sin^{-1} x \frac{1}{\sqrt{1-x^2}}$

 $\cos^{-1} x \quad \frac{-1}{\sqrt{1-x^2}}$

 $\tan^{-1} x = \frac{1}{1 + m^2}$

 $\frac{d}{dy}f(y)$ $\frac{1}{\frac{dx}{dy}}$

(reciprocal)

 $uv \quad u\frac{dv}{dx} + v\frac{du}{dx}$ (product rule)

 $\frac{u}{v} \quad \frac{v\frac{du}{dx} - u\frac{du}{dx}}{v^2}$

(quotient rule)

f(g(x)) $f'(g(x)) \cdot g'(x)$

Antiderivatives

$$f(x) \quad \int f(x) \cdot dx$$

$$k \text{ (constant)} \quad kx + c$$

$$x^{n} \quad \frac{1}{n+1}x^{n+1}$$

$$ax^{-n} \quad a \cdot \log_{e}|x| + c$$

$$\frac{1}{ax+b} \quad \frac{1}{a}\log_{e}(ax+b) + c$$

$$(ax+b)^{n} \quad \frac{1}{a(n+1)}(ax+b)^{n-1} + c \mid n \neq 1$$

$$(ax+b)^{-1} \quad \frac{1}{a}\log_{e}|ax+b| + c$$

$$e^{kx} \quad \frac{1}{k}e^{kx} + c$$

$$e^{k} \quad e^{k}x + c$$

$$\sin kx \quad \frac{-1}{k}\cos(kx) + c$$

$$\cos kx \quad \frac{1}{k}\sin(kx) + c$$

$$\sec^{2}kx \quad \frac{1}{k}\tan(kx) + c$$

$$\frac{1}{\sqrt{a^{2}-x^{2}}} \quad \sin^{-1}\frac{x}{a} + c \mid a > 0$$

$$\frac{-1}{\sqrt{a^{2}-x^{2}}} \quad \cos^{-1}\frac{x}{a} + c \mid a > 0$$

$$\frac{a}{a^{2}-x^{2}} \quad \tan^{-1}\frac{x}{a} + c$$

$$\frac{a}{a^2 - x^2} \quad \tan^{-1} \frac{x}{a} + c$$

$$\frac{f'(x)}{f(x)}$$
 $\log_e f(x) + c$

$$\int f(u) \cdot \frac{du}{dx} \cdot dx \quad \int f(u) \cdot du \qquad \text{(substitution)}$$

$$f(x) \cdot g(x) \quad \int [f'(x) \cdot g(x)] dx + \int [g'(x)f(x)] dx$$

7 **Statistics**

Probability

$$Pr(A \cup B) = Pr(A) + Pr(B) - Pr(A \cap B)$$

$$Pr(A \cap B) = Pr(A|B) \times Pr(B)$$

$$Pr(A|B) = \frac{Pr(A \cap B)}{Pr(B)}$$

$$Pr(A) = Pr(A|B) \cdot Pr(B) + Pr(A|B') \cdot Pr(B')$$

Mutually exclusive: $Pr(A \cap B) = 0$

Independent events:

$$\Pr(A \cap B) = \Pr(A) \times \Pr(B)$$

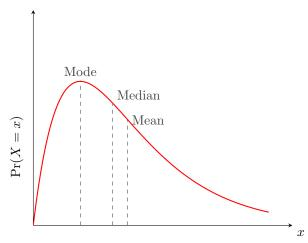
$$\Pr(A|B) = \Pr(A)$$

$$\Pr(B|A) = \Pr(B)$$

Combinatorics

- Arrangements $\binom{n}{k} = \frac{n!}{(n-k)}$
- Combinations $\binom{n}{k} = \frac{n!}{k!(n-k)!}$
- Note $\binom{n}{k} = \binom{n}{k-1}$

Distributions



Mean μ

$$E(X) = \frac{\sum [x \cdot f(x)]}{\sum f} \qquad (f = \text{absolute frequency})$$

$$= \sum_{i=1}^{n} [x_i \cdot \Pr(X = x_i)] \qquad (\text{discrete})$$

$$= \int_{X} (x \cdot f(x)) dx$$

Mode

Value of X which has the highest probability

- Most popular value in discrete distributions
- Must exist in distribution
- Represented by local max in pdf
- Multiple modes exist when > 1 X value have equal-highest probability

Median

Value separating lower and upper half of distribution

Continuous:

$$m = X$$
 such that $\int_{-\infty}^{m} f(x) dx = 0.5$

Discrete: (not in course)

- Does not have to exist in distribution
- Add values of X smallest to largest until sum is ≥ 0.5
- If $X_1 < 0.5 < X_2$, then median is the average of X_1 and X_2
 - If m > 0.5, then value of X that is reached is the median of X

Variance σ^2

$$\operatorname{Var}(x) = \sum_{i=1}^{n} p_i (x_i - \mu)^2$$
$$= \sum_{i=1}^{n} (x - \mu)^2 \times \Pr(X = x)$$
$$= \sum_{i=1}^{n} x^2 \times p(x) - \mu^2$$
$$= \operatorname{E}(X^2) - [\operatorname{E}(X)]^2$$
$$= E \left[(X - \mu)^2 \right]$$

Standard deviation σ

$$\sigma = \operatorname{sd}(X)$$
$$= \sqrt{\operatorname{Var}(X)}$$

Binomial distributions

Conditions for a binomial distribution:

- 1. Two possible outcomes: success or failure
- 2. Pr(success) (=p) is constant across trials
- 3. Finite number n of independent trials

Properties of $X \sim \text{Bi}(n, p)$

$$\mu(X) = np$$

$$\operatorname{Var}(X) = np(1-p)$$

$$\sigma(X) = \sqrt{np(1-p)}$$

$$\operatorname{Pr}(X = x) = \binom{n}{x} \cdot p^x \cdot (1-p)^{n-x}$$

On CAS

Interactive \rightarrow Distribution \rightarrow binomialPdf

x: no. of successes numtrial: no. of trials

pos: probability of success

Continuous random variables

A continuous random variable X has a pdf f such that:

- 1. $f(x) \ge 0 \forall x$
- 2. $\int_{-\infty}^{\infty} f(x) dx = 1$

$$E(X) = \int_{\mathbf{X}} (x \cdot f(x)) \, dx$$

$$Var(X) = E\left[(X - \mu)^2 \right]$$

$$\Pr(X \le c) = \int_{-\infty}^{c} f(x) \, dx$$

On CAS

Define piecewise functions:

Math3 \rightarrow

Two random variables X, Y

If X and Y are independent:

$$E(aX + bY) = a E(X) + b E(Y)$$

$$Var(aX \pm bY \pm c) = a^2 Var(X) + b^2 Var(Y)$$

Linear functions $X \to aX + b$

$$\Pr(Y \le y) = \Pr(aX + b \le y)$$
$$= \Pr\left(X \le \frac{y - b}{a}\right)$$
$$= \int_{-\infty}^{\frac{y - b}{a}} f(x) dx$$

Mean:
$$E(aX + b) = aE(X) + b$$

Variance:
$$Var(aX + b) = a^2 Var(X)$$

Expectation theorems

For some non-linear function g, the expected value E(g(X)) is not equal to g(E(X)).

 $E(X^2) = Var(X) - [E(X)]^2$

$$E(X^{n}) = \Sigma x^{n} \cdot p(x) \qquad \text{(non-linear)}$$

$$\neq [E(X)]^{n}$$

$$E(aX \pm b) = aE(X) \pm b \qquad \text{(linear)}$$

$$E(b) = b \qquad (\forall b \in \mathbb{R})$$

$$E(X + Y) = E(X) + E(Y) \qquad \text{(two variables)}$$

Sample mean

Approximation of the **population mean** determined experimentally.

$$\overline{x} = \frac{\Sigma x}{n}$$

where

n is the size of the sample (number of sample points)

x is the value of a sample point

On CAS

- 1. Spreadsheet
- 2. In cell A1:
 mean(randNorm(sd, mean, sample size))
- 3. Edit \rightarrow Fill \rightarrow Fill Range
- 4. Input range as A1:An where n is the number of samples
- 5. Graph \rightarrow Histogram

Sample size of n

$$\overline{X} = \sum_{i=1}^{n} \frac{x_i}{n} = \frac{\sum x}{n}$$

Sample mean is distributed with mean μ and sd $\frac{\sigma}{\sqrt{n}}$ (approaches these values for increasing sample size n). For a new distribution with mean of n trials, $\mathrm{E}(X') = \mathrm{E}(X)$, $\mathrm{sd}(X') = \frac{\mathrm{sd}(X)}{\sqrt{n}}$

On CAS

- Spreadsheet → Catalog → randNorm(sd, mean, n) where n is the number of samples. Show histogram with Histogram key in top left

Normal distributions

$$Z = \frac{X - \mu}{\sigma}$$

Normal distributions must have area (total prob.) of 1 $\implies \int_{-\infty}^{\infty} f(x) \ dx = 1$

mean = mode = median

Always express z as +ve. Express confidence interval as ordered pair.

Confidence intervals

- Point estimate: single-valued estimate of the population mean from the value of the sample mean \overline{x}
- Interval estimate: confidence interval for population mean μ
- C% confidence interval $\implies C\%$ of samples will contain population mean μ

95% confidence interval

For 95% c.i. of population mean μ :

$$x \in \left(\overline{x} \pm 1.96 \frac{\sigma}{\sqrt{n}}\right)$$

where

 \overline{x} is the sample mean

 σ is the population sd

n is the sample size from which \overline{x} was calculated

On CAS

 $\begin{aligned} \text{Menu} &\to \text{Stats} \to \text{Calc} \to \text{Interval} \\ \text{Set } \textit{Type} &= \textit{One-Sample Z Int} \\ \text{and select } \textit{Variable} \end{aligned}$

Margin of error

For 95% confidence interval of μ :

$$\begin{split} M &= 1.96 \times \frac{\sigma}{\sqrt{n}} \\ &= \frac{1}{2} \times \text{width of c.i.} \\ \Longrightarrow n &= \left(\frac{1.96\sigma}{M}\right)^2 \end{split}$$

Always round n up to a whole number of samples.

General case

For C% c.i. of population mean μ :

$$x \in \left(\overline{x} \pm k \frac{\sigma}{\sqrt{n}}\right)$$

where k is such that $Pr(-k < Z < k) = \frac{C}{100}$

On CAS

Menu
$$\rightarrow$$
 Stats \rightarrow Calc \rightarrow Interval
Set $Type = One$ - $Prop\ Z\ Int$
Input $x = \hat{p} * n$

Confidence interval for multiple trials

For a set of n confidence intervals (samples), there is 0.95^n chance that all n intervals contain the population mean μ .

